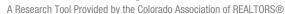
Local Market Update for October 2020











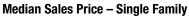
Kiowa County

Single Family	October			Year to Date			
Key Metrics	2019	2020	Percent Change from Previous Year	Thru 10-2019	Thru 10-2020	Percent Change from Previous Year	
New Listings	0	0		0	0		
Sold Listings	0	0		0	0		
Median Sales Price*	\$0	\$0		\$0	\$0		
Average Sales Price*	\$0	\$0		\$0	\$0		
Percent of List Price Received*	0.0%	0.0%		0.0%	0.0%		
Days on Market Until Sale	0	0		0	0		
Inventory of Homes for Sale	0	1					
Months Supply of Inventory	0.0	0.0					

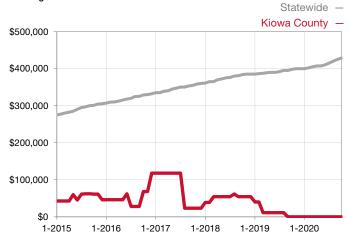
^{*} Does not account for seller concessions and/or down payment assistance. | Activity for one month can sometimes look extreme due to small sample size.

Townhouse/Condo	October			Year to Date			
Key Metrics	2019	2020	Percent Change from Previous Year	Thru 10-2019	Thru 10-2020	Percent Change from Previous Year	
New Listings	0	0		0	0		
Sold Listings	0	0		0	0		
Median Sales Price*	\$0	\$0		\$0	\$0		
Average Sales Price*	\$0	\$0		\$0	\$0		
Percent of List Price Received*	0.0%	0.0%		0.0%	0.0%		
Days on Market Until Sale	0	0		0	0		
Inventory of Homes for Sale	0	0					
Months Supply of Inventory	0.0	0.0					

^{*} Does not account for seller concessions and/or down payment assistance. | Activity for one month can sometimes look extreme due to small sample size.



Rolling 12-Month Calculation



Median Sales Price - Townhouse-Condo

Rolling 12-Month Calculation

